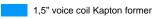


## 6 D 1,5 CS 8Ω

6" | 200 W

**Code** Z004002



Dual Cone

CDR Ferrite Magnet Circuit with Copper Demodulating Ring

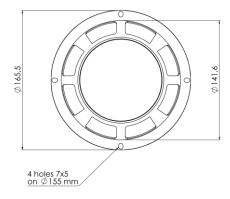
91.7 dB sensitivity

Frequency Range 100-18000 Hz



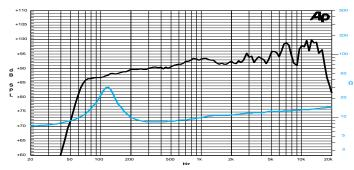


**Dual Cone** 









Frequency Response on 18 Lt @ 70 Hz Vented Box @ 1W, 1m Free Air Impedance

<b>General Speci</b>	ifications		
Nominal Diameter			165 mm (6")
Nominal Impedance			8 Ω
Rated Power AES (1)			100 W
Continuous Program Power (2)			200 W
Sensitivity @ 1W/1m <sup>(3)</sup>			91.7 dB
Voice Coil Diameter			38 mm (1,5")
Voice Coil Winding Depth			10 mm
Magnetic Gap Depth			6 mm
Flux Density			0.95 T
Magnet Weight			426 g
Net Weight			1.4 kg
Thiele & Smal	I Parameters (4)		
Re	6.0 Ω	Fs	108.5 Hz
Qms	3.12	Qes	0.79
Qts	0.63	Mms	10.4 g
Cms	207 μm/N	Bxl	7.38 Tm
Vas	4.4	Sd	122.7 cm <sup>2</sup>
X max <sup>(5)</sup>	+/-1.5 mm	X var <sup>(6)</sup>	+/-4.0 mm
ηο	0.69 %	Le (1kHz)	0.20 mH

<b>Constructive Characteristics</b>		
Magnet	Ferrite	
Basket Material	Pressed Sheet Steel	
Voice Coil Winding Material	Copper	
Voice Coil Former Material	Kapton	
Cone Material	Paper	
Cone Treatment	No	
Surround Material	Treated Cloth	
Dust Dome Material	Treated Cloth	
Mounting Information		
Overall Diameter	165.5 mm	
Baffle Cutout Diameter	143 mm	
Mounting Holes	4 holes 7x5 on ø155 mm	
Total Depth	72.1 mm	

(1) Rated Power measured with 2-hour test with pink noise signal, 6dB crest factor, loudspeaker in free air, power calculated on rated Zmin. (2) Power on Continuous Program is defined as 3dB greater than the Rated Power. (3) Calculated by Thiele & Small parameters, for SPL average in box refer to frequency response. (4) Thiele & Small parameters measured with laser system after preconditioning test. (5) Measured with respect to a THD of 10%. (6) Value corresponding to a decay of the Force Factor, or Compliance, or both, equal to the 50% of the small signal value. (7) Drawing dimensions: mm.